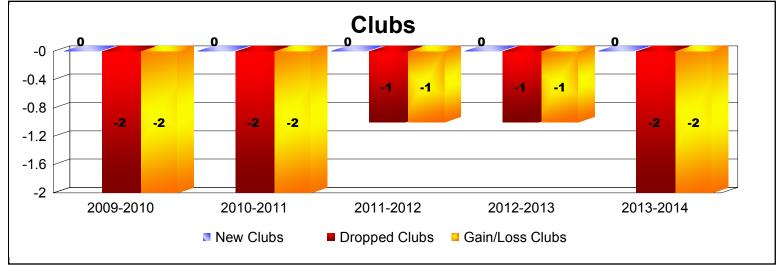
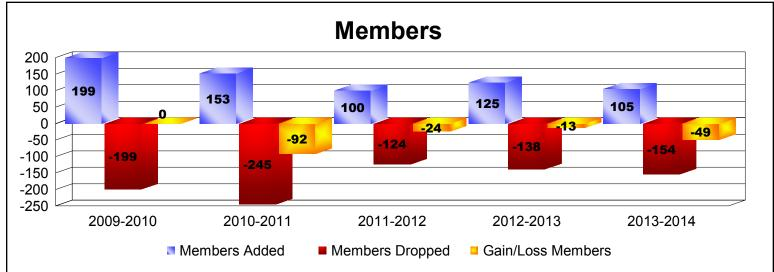
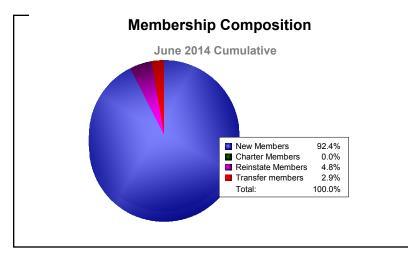
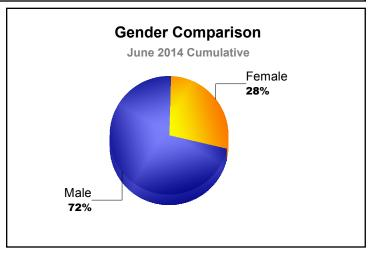
District 11 C1 As of June 2014 Cumulative

Year	New Clubs	Dropped Clubs	Gain/ Loss Clubs	New Members	Charter Members	Reinstate Members	Transfer Members	Total Member Added	Total Members Dropped	Gain/ Loss Members
2009-2010	0	-2	-2	173	0	4	22	199	-199	0
2010-2011	0	-2	-2	143	0	6	4	153	-245	-92
2011-2012	0	-1	-1	92	0	6	2	100	-124	-24
2012-2013	0	-1	-1	111	0	8	6	125	-138	-13
2013-2014	0	-2	-2	97	0	5	3	105	-154	-49
Average	0	-2	-2	123	0	6	7	136	-172	-36









MBR0065 Page 1 of 1 9/2/2014 12:32:02PM